ALMATEC°

Expert for the Solutions Semiconductor Industry





AIR-OPERATED DOUBLE-DIAPHRAGM PUMPS



almatec.de



- Four material versions (T, H, E, S/SH) for different applications
- All models contain no metal (T, H, E)
- Temperature range up to 200°C/392°F (H)
- Patented, contactless cascade sealing between the product chambers
- · No O-ring sealing in wetted areas
- Straight-through flow pattern, only one wetted housing part
- PERSWING P® air control system requires no lubrication or maintenance
- Internal air flow
- Diaphragms without plates and gaskets, optimized diaphragm geometry

- Cylinder valves with surface sealing
- Compact, simple design with few parts, very low space required
- Machined from solid blocks
- Easy to dismantle and assemble
- No elements to fix, such as tie rods, nuts, or clamps
- Separate pulsation damper available for all materials and sizes
- Diaphragm and/or stroke sensors can be retrofitted easily
- Low noise level
- Assembled in a clean-room line

Highlights of Design



Since 1991 Almatec manufactures pumps of the FUTUR family, which are designed specifically for chemical supply and circulation in the semiconductor industry. The liquids handled in the semiconductor industry have different demands, requiring a unique pump to meet those demands. Today the 4th and 5th generations of Futur pumps were manufactured.

FUTUR Series pumps are self-priming air-operated diaphragm pumps which have the capability to run dry. The liquid flows straight through the product chambers of the center housing, while the air control system and the air chambers are located in the side housing. This design ensures that only one part of the housing comes in contact with the liquid, reduces the number of flow bends to only two, minimizes the surface area, eliminates sliding parts in the product chambers, and makes it possible to dispense with gaskets. There are no fastening elements, such as tie rods, clamps, or nuts. The patented, contactless cascade sealing between the product chambers is a major structural element that eliminates the problem of sliding surfaces in the liquid with respect to particles generation and increased dry-run sensitivity.

FUTUR pumps have a compact, simple design with few parts. The housing parts are machined from solid blocks, resulting in long-life operation. Suction and discharge ports are located at the front, thus simplifying installation in confined spaces.

In the wetted area of the FUTUR pumps there is no O-ring sealing.

The pumps can be easily controlled via the air volume.





Model Overview

MODEL

FUTURT

When delivering acids and caustics, corrosion resistance is of the highest importance, so the center housing is constructed of special PTFE-TFM. Compared to normal PTFE, it has a higher tensile strength and surface density. Parts made of this material are smooth and free of pores, which results in reduced particle generation. The pumps are absolutely metal-free and can be used in temperature ranging up to 130°C (266°F).

Applications

- Acids
- Caustics
- High purity chemicals

Materials

- Center housing: PTFE-TFM
- · Side housings: Polyethylene

Pump Sizes & Performance

- 10T (10 l/min/2.6 gpm)
- 20T (20 l/min/5.3 gpm)
- 50T (50 l/min/13 gpm)
- 100T (100 l/min/26 gpm)

MODEL

FUTUR E

The FUTUR E model has been designed to be abrasion-resistant, which is a requirement for pumping slurries. To meet these operational demands, they are constructed of PE (polyethylene). It has a very high abrasion resistance (higher than steel), good impact value and withstands the introduction of slurry particles. Its good chemical properties allow handling both basic and acidic slurries. The FUTUR E is metal-free, with a maximum permitted liquid temperature of 70°C (158°F).

Applications

- Basic slurries
- Acidic slurries

Materials

- · Center housing: Polyethylene
- Side housings: Polyethylene

Pump Sizes & Performance

- 20E (20 l/min/5.3 gpm)
- 50E (50 l/min/13 gpm)



MODEL

FUTUR H

Metal-free FUTUR H pumps have been designed to operate ideally in hot applications involving acids and caustics. The temperature limit is 200°C (390°F) at max. 2 bar (29 psig).

Applications

- Hot applications with acids
- Hot applications with caustics

Materials

- Center housing: PTFE-TFM
- Side housings: PTFE conductive

Pump Sizes & Performance

- 10H (10 l/min/2.6 gpm)
- 20H (20 l/min/5.3 gpm)



MODEL

FUTUR S/SH

Futur S/SH pumps are constructed of stainless steel (316L) with extremely low carbon content. The housing parts are machined from a solid block of rolled steel and polished afterwards, the only way in which a pore-free surface can be secured.

The Futur S and Futur SH series differ in the material of the non-wetted side housings (PE conductive or SS316) and in the resulting maximum temperature of 80°C (176°F) or 130°C (266°F).

Interchangeability to the old SLS series is given by the same footprint.

Applications

- Solvents
- Solvents mixtures
- Strippers

Materials

- Center housing: SS316L
- Side housings: PE conductive (Futur S)
 SS316 (Futur SH)

Pump Sizes & Performance

- 20 S/SH (20 l/min / 5.3 gpm)
- 50 S/SH (50 l/min / 13 gpm)



Pulsation Dampers and Special Equipment

Due to their design, oscillating displacement pumps deliver a pulsating flow. This pulsation is considerably reduced by utilizing the appropriately designed air distribution channels and chambers of the FUTUR series, as well as by the cascade seal. Pulsation dampers (type D) of the same design without tie rods are available for all pump materials and sizes, if the remaining pulsation on the discharge side is unacceptable for a specific application. The installation of a pulsation damper is quick and easy, as it is simply screwed on top of the pump. Therefore, a separate pulsation damper can be retrofitted at any time, even on installed pumps, without changing the product connections.

FUTUR pumps can be fitted with a sensor installed in the muffler to monitor the diaphragms and a pneumatical stroke counter. A pressure transmitter registers the changes in pressure within the air chamber behind the diaphragm on the left-hand side.

Suction and discharge ports on the plastic FUTUR pumps can optionally be equipped with Flaretek® connectors for the piping system. For Futur S/SH models VCR connections of stainless steel are available.



Neither piston plates nor gaskets are required for the diaphragms made of PTFE. The well-balanced geometry leads to an extremely long lifetime. The wetted surface is small, and does not contain any pockets in which particles may accumulate. In this respect, the FUTUR diaphragms differ considerably from sensitive bellows with their large surface.

The pumps are equipped with the tried-and-tested cylinder valves. These valves seal a large area and ensure very good dry priming. They close gently and evenly and permit accurate delivery. In contrast to the FUTUR many competitive pumps are equipped with ball valves. Ball valves form a linear seal with the valve seat. Moreover the closing process can be delayed by the twisting motion of the ball. The result is irregular operation. For Futur S/SH models VCR-connections of stainless-steel are available.

re a-

The PERSWING P® Air Control System

The main piston is accurately switched by the built-in air control system PERSWING P°. The pilot piston is decoupled from the diaphragm stroke and is operated only then at the end of the stroke like an indirect air control. There are no external controllers, limit switches and wiring. The patented PERSWING P° air control system does not require maintenance, operates without lubrication, and is characterized by a low noise level during operation.





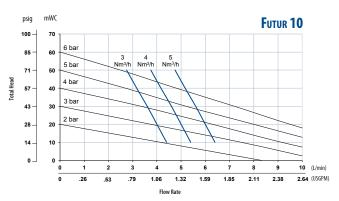
Technical Data

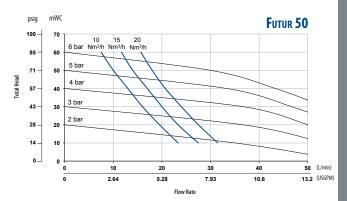
		Data			
Pump size		10	20	50	100
Dimensions for plastic pumps in mm (inch)	length width height	185 (7.3) 114 (4.5) 131 (5.2)	201 (7.9) 150 (5.9) 168 (6.6)	246 (9.7) 200 (7.9) 216 (8.5)	303 (11.9) 260 (10.2) 266 (10.5)
Dimensions for stainless- steel pumps in mm (inch)	length width height	_ _ _	199 (7.8) 124 (4.9) 154 (6.1)	245 (9.6) 174 (6.9) 196 (7.7)	_ _ _
Nominal port size (NPT) Air connection (NPT)*		3/8" 1/4"	1/2" 1/4"	1" 1/4"	1 1/4" 1/4"
Suction head, dry in mWC (ft.) Suction head, wet in mWC (ft.)		1 (3.3) 8 (26.2)	2.5 (8.2) 9 (29.5)	3.5 (11.5) 9 (29.5)	4 (13.1) 9 (29.5)
Max. permissible driving pressure bar (psig)		6 (87)	6 (87)	6 (87)	6 (87)

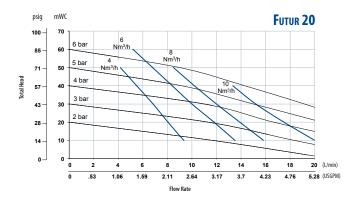
	Max. permitted operating temperature							
	Pump model	Н	T	E	S	SH		
	at max. 6 bar (87 psig)	100°C 212°F	100°C 212°F	70℃ 158°F	80°C 176°F	130°C 266°F		
	at max. 5 bar (73 psig)	130°C 266°F	110°C 230°F	70°C 158°F	80°C 176°F	130°C 266°F		
	at max. 4 bar (58 psig)	150°C 302°F	120°C 248°F	70℃ 158°F	80°C 176°F	130°C 266°F		
	at max. 3 bar (44 psig)	180°C 356°F	130°C 266°F	70°C 158°F	80°C 176°F	130°C 266°F		
	at max. 2 bar (29 psig)	200°C 392°F	130℃ 266°F	70°C 158°F	80°C 176°F	130°C 266°F		

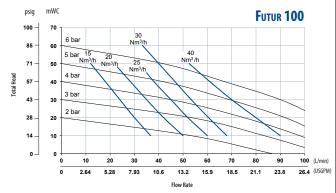
Performance Range

The specified performance data are warranted by ALMATEC in accordance with DIN EN ISO 9906 as far as applicable. The data refers to water. The blue lines state the air consumption.









^{*}Futur SH: BSP



Where Innovation Flows

ALMATEC°

ALMATEC Maschinenbau GmbH Hochstraße 150-152 47228 Duisburg, Germany Tel: +49 (2065) 89205-0 Fax: +49 (2065) 89205-40 info@almatec.de 'SG' reserves the right to modify the information and illustrations contained in this document without prior notice. This is a non-contractual document. 04-2019

Authorized PSG Partner:

Copyright © 2019 PSG®, a Dover company

ALM-10100-C-04_A4